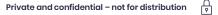


Weekly housing market report

Comparison of leading-indicator metrics across sales and lettings

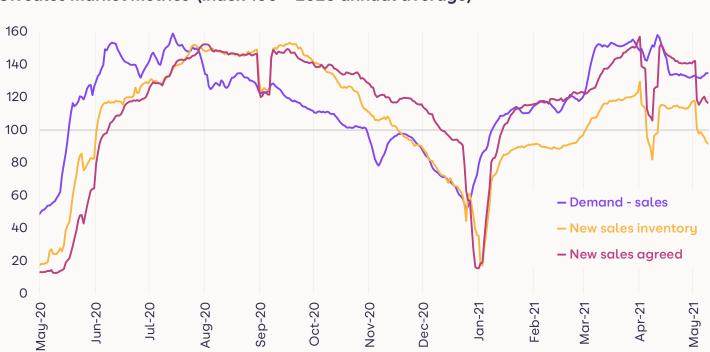
Zoopla Research–Data to Sunday 9 May 2021



Sales market



Sales market activity metrics slows over Bank Holiday



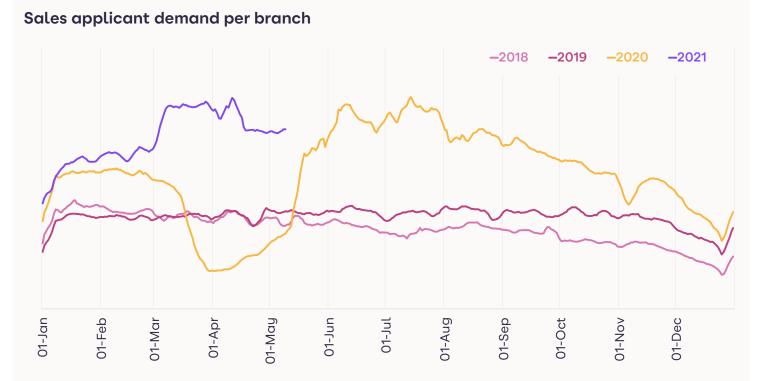
UK sales market metrics (index 100 = 2020 annual average)

Source: Zoopla Research

rolling 7 days avg, estate agency residential business only

3

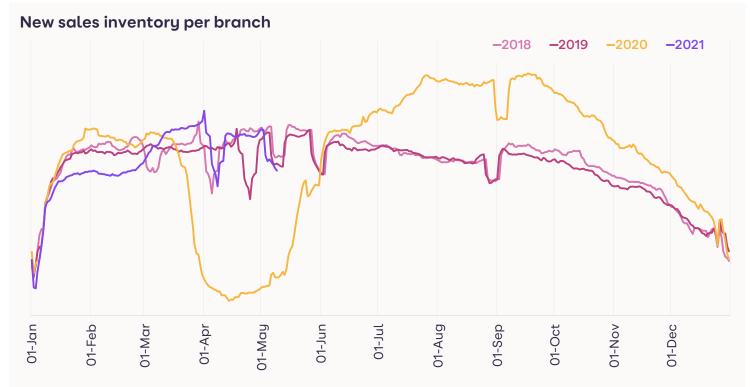
Sales applicant demand steady but still elevated



Source: Zoopla Research

Rolling 7 day average, residential estate agency only

Flow of new inventory down 6% month-on-month

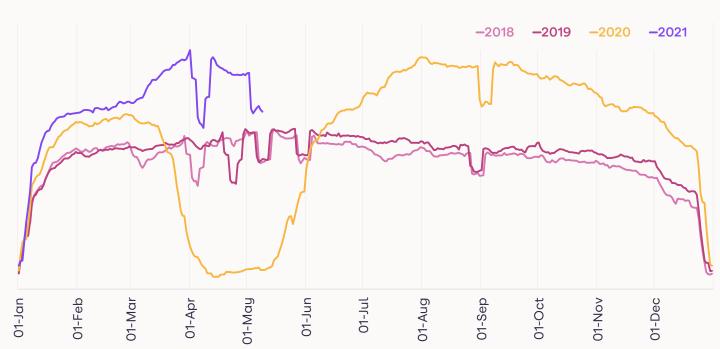


Source: Zoopla Research

Rolling 7 day average, residential estate agency only

ZOOPLO

New sales agreed weaken due to May Bank holiday



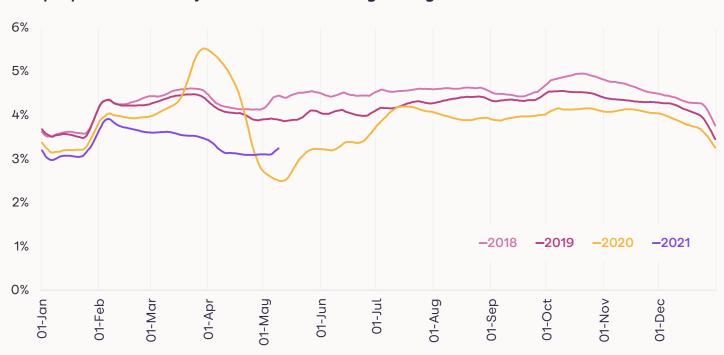
Sales agreed (sold subject to contract) per branch

Source: Zoopla Research

Rolling 7 day average, residential estate agency only

7

Fall throughs remain below average

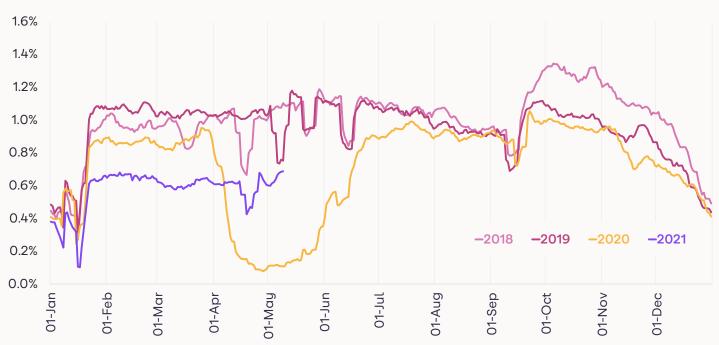


% of properties sold subject to contract falling through

Source: Zoopla Research

Rolling 7 day average, residential estate agency only

Asking price reductions low amid pressure on pricing



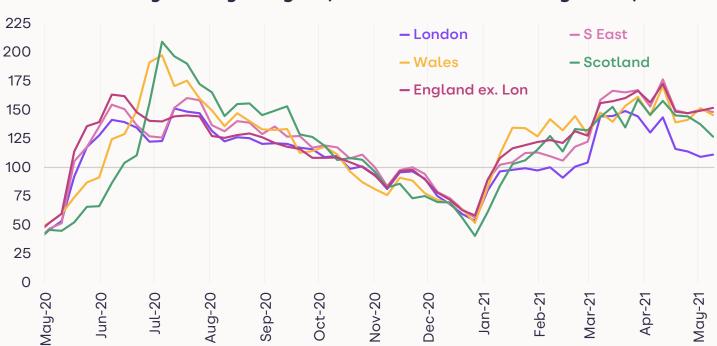
Proportion of sales inventory with asking price reduction of 5% or more

Source: Zoopla Research

Rolling 7 day average, residential estate agency only

8

Sales applicant demand stabilises aside from Scotland



Sales demand by country or region (index 100 = annual average 2020)

Source: Zoopla Research

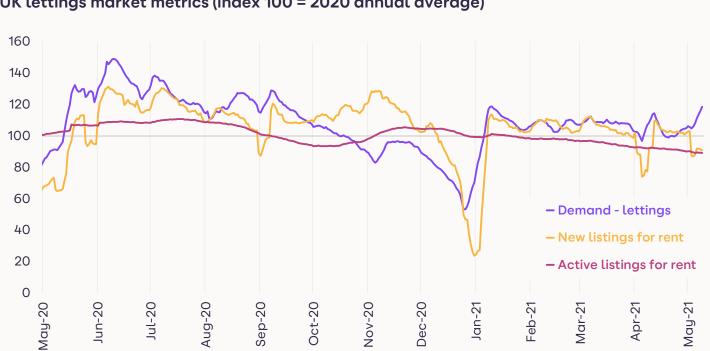
Weekly average, residential estate agency only. Data up to 09-May-21

9

Lettings market

11

Lettings market - rise in demand as economy reopens



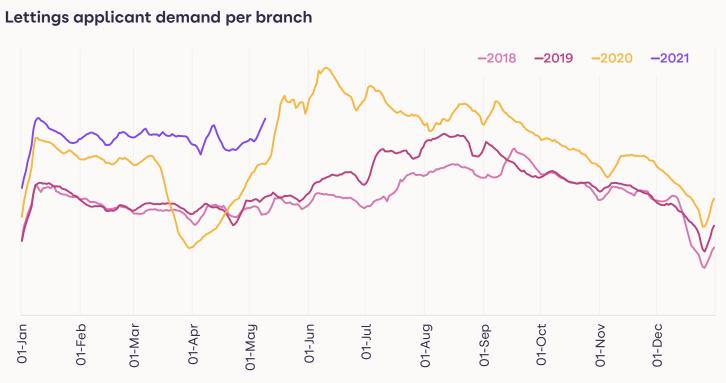
UK lettings market metrics (index 100 = 2020 annual average)

Source: Zoopla Research

rolling 7 days avg, estate agency residential business only

ZOOPLO

Lettings applicant demand rising with further growth likely

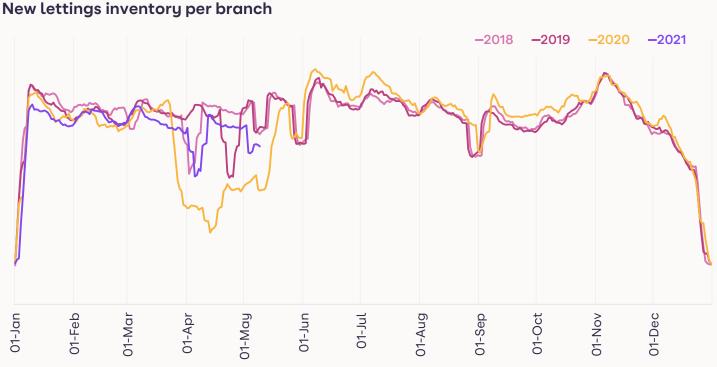


Source: Zoopla Research

Rolling 7 day average, residential estate agency only

12

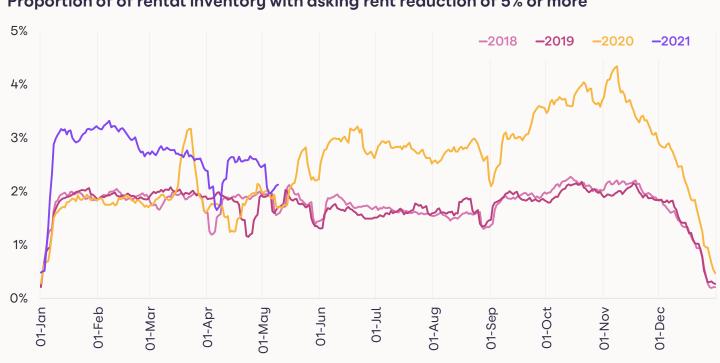
Flow of homes for rent remains 2% below average



Source: Zoopla Research

Rolling 7 day average, residential estate agency only

Rent reductions moderate as rental values adjust



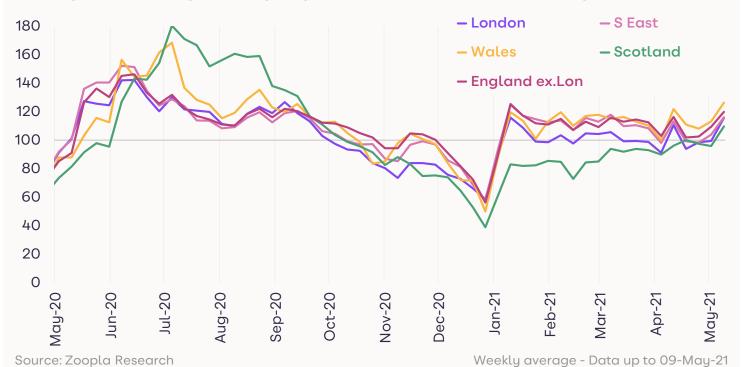
Proportion of of rental inventory with asking rent reduction of 5% or more

Source: Zoopla Research

Rolling 7 day average, residential estate agency only

ZOOPLO

Rental demand increases across all regions



Lettings demand by country/region (index 100 = annual average 2020)

5 5

For more information contact

Richard Donnell 07725 822567 richard.donnell@zoopla.co.uk

The information and data in this report was correct at the time of publishing and high standards are employed to ensure its accuracy. However, no reliance should be placed on the information contained in this report and Zoopla Ltd and its group companies make no representation or warranty of any kind regarding the content of this article and accept no responsibility or liability for any decisions made by the reader based on the information and/or data shown here.

